# HORIZONS ACTIVE GLOBAL DIVIDEND ETF (HAZ)

As of April 30, 2013

ETF Snapshot					
Launch Date:	July 21, 2010				
CUSIP:	44051G100				
Exchange: Tor	Toronto Stock Exchange				
Ticker:	HAZ				
Assets Under \$61,507,545 <sup>‡</sup> Management (4/30/2013):					
Management Fee:	0.80%				
Benchmark: MS	MSCI World Index (in C\$)				
Distribution Frequency:	Monthly				
Last Distribution Date:	4/26/2013				
Most Recent Distribution per Unit:	\$0.0323				
Estimated Annualized Yield:*	2.92 %				
12-Month Trailing Yield	2.83%				
Investment Manager:	Horizons Investment Management Inc.				
Sub-Advisor:	Guardian Capital LP				
RSP and TFSA Eligible	Yes				

<sup>&</sup>lt;sup>‡</sup> As of April 30, 2013

### **Investment Objective**

The investment objective of the Horizons Active Global Dividend ETF (the "ETF") is to seek long-term returns consisting of regular dividend income and modest long-term capital growth. The ETF invests primarily in equity and equity-related securities of companies with operations located anywhere in the world.

### **Key Features**

To achieve its investment objectives, the Sub-Advisor selects high-quality, dividend paying companies around the globe that demonstrate a consistent pattern of growing dividends. The ETF's portfolio investments are diversified among different companies and industry sectors. The ETF may hedge some or all of its non-Canadian dollar currency exposure at the discretion of the Sub-Advisor.

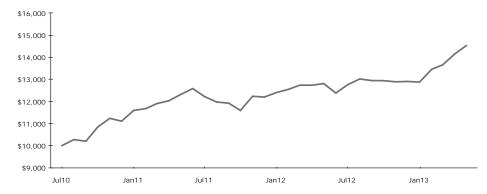
The Sub-Advisor primarily invests in equity securities listed on North American exchanges including American Deposit Receipts (ADRs) and may also from time to time invest in preferred and fixed-income securities such as government bonds, corporate bonds or treasury bills.

Performance								
	1 Mo	3 Mo	6 Mo	YTD	1 Yr	3 Yr	5 Yr	SIR*
HA7	2 72 %	2 N2 06	12.76.06	12.86.06	13 /17 0/6			1/ //1 0/

<sup>\*</sup> Performance since inception on July 21, 2010

#### Growth of \$10,000

Horizons Active Global Dividend ETF (HAZ \$14,535 at 4/30/2013)



<sup>\*</sup> Based on last distribution

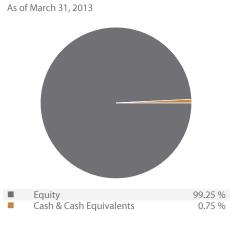


# HORIZONS ACTIVE GLOBAL DIVIDEND ETF (HAZ)

## **Portfolio Exposure**

Top Equity Holdings	% of NAV
Westpac Banking CP	3.47%
National Grid PLC	2.90%
Altria Group, Inc.	2.86%
British American Tobacco P.S.C.	2.80%
Annaly Capital Management Inc.	2.71%
Reynolds American Inc.	2.70%
SK Telecom Co Ltd.	2.56%
Leggett & Platt Inc.	2.56%
Southern Copper Corporation	2.51%
Eaton Corporation PLC	2.41%

### **Asset Allocation**



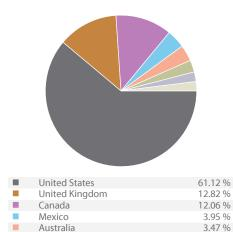
### **Geographic Allocation**



South Korea

Philippines

Bermuda



2.56 %

2.05 %

1.98 %

#### **Sector Allocation**

As of March 31, 2013

